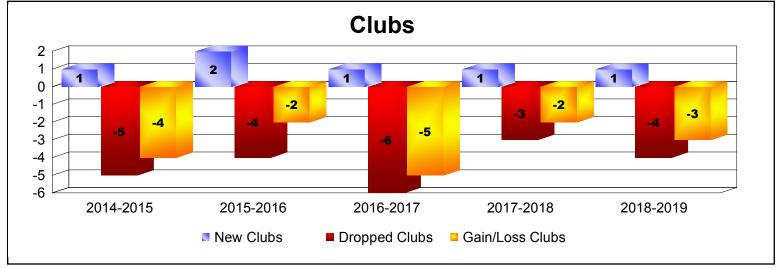
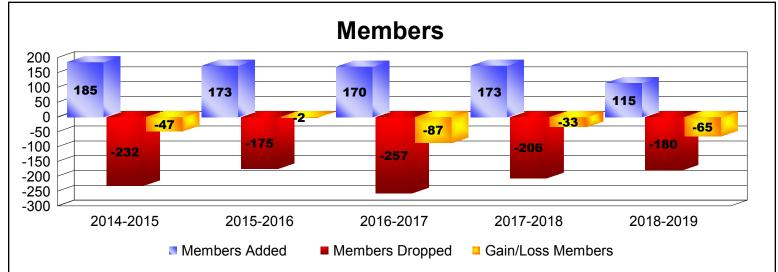
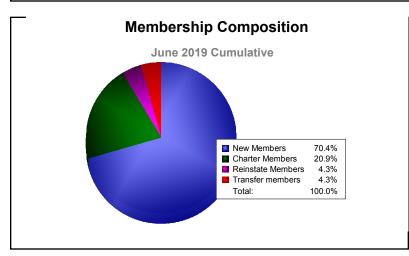
DISTRICT LC 1

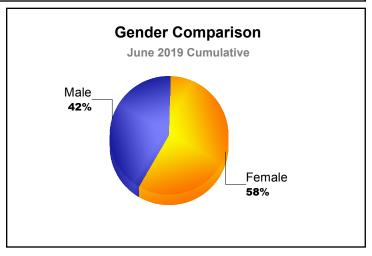
As of June 2019 Cumulative

Year	New Clubs	Dropped Clubs	Gain/ Loss Clubs	New Members	Charter Members	Reinstate Members	Transfer Members	Total Member Added	Total Members Dropped	Gain/ Loss Members
2014-2015	1	-5	-4	135	38	2	10	185	-232	-47
2015-2016	2	-4	-2	120	43	0	10	173	-175	-2
2016-2017	1	-6	-5	106	52	2	10	170	-257	-87
2017-2018	1	-3	-2	133	30	2	8	173	-206	-33
2018-2019	1	-4	-3	81	24	5	5	115	-180	-65
Average	1	-4	-3	115	37	2	9	163	-210	-47









MBR0065 Page 1 of 1 10/3/2019 3:07:40PM